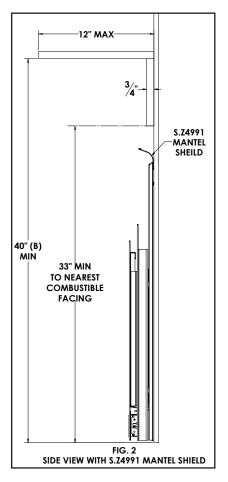
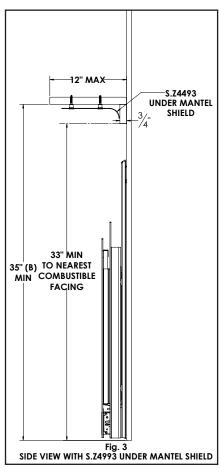
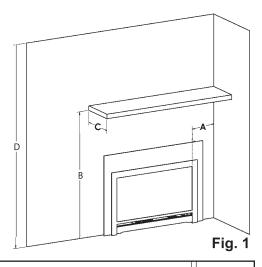
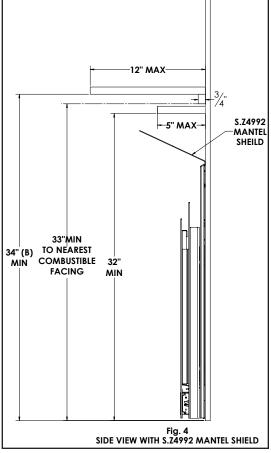
CL2714 MINIMUM CLEARANCE TO COMBUSTIBLES			
Α	Appliance to sidewall.	4.5" (115 mm)	
В	 Bottom of appliance to underside of mantel (Fig. 1) With S.Z4991 Mantel Shield kit (Fig. 2) With S.Z4993 Under Mantel Shield kit (Fig. 3) With S.Z4992 Mantel Shield kit (Fig. 4) With S.Z4992 Mantel Shield kit (Fig. 4) 	48" (1219 mm) 40" (1016 mm) 35" (889 mm) 34" (864 mm) 32" (813 mm)	
С	Maximum mantel depth.	12" (305 mm)	
D	Minimum ceiling clearance from bottom of appliance.	67.5" (1715 mm)	

NOTE: CHECK LOCAL CODES FOR FLOOR REQUIREMENTS. THIS APPLIANCE IS SUITABLE ONLY FOR INSTALLATION IN A MASONRY OR FACTORY BUILT FIREPLACE.



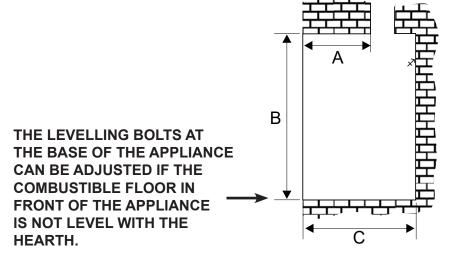


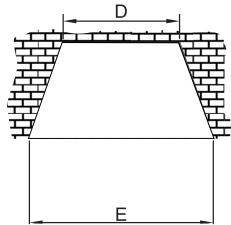




CL2714 MINIMUM FIREPLACE DIMENSIONS

Refer to the diagrams below for the minimum fireplace dimensions required to properly install this appliance:





Max Lentil Bar Depth	Α	9 1/4" 235 mm
Min Height	В	20 3/4" 527 mm
Min Depth	С	15 5/8" 397 mm
Min Width (rear)	D	22" 559 mm
Min Width (front)	E	30" 762 mm